The North East's premier industrial and logistics hub

## **1**million sq ft available

Sites available for build-to suit opportunities Road improvements completed







> www.integra61.co.uk



DC 3

1

5.5%

ROT

Integra 61 represents the largest logistics and manufacturing opportunity the North East has seen in a generation.

Up to 1 million sq ft of design and build space can be delivered, bespoke to occupier requirements:

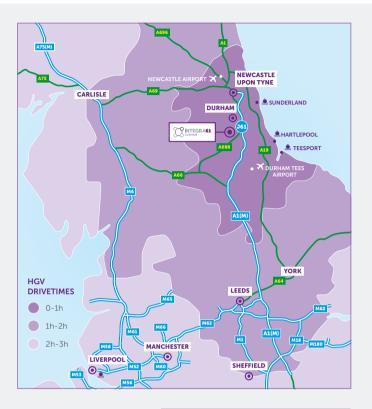
- Single units up to 600,000 sq ft
- High bay warehousing with eaves up to 20m
- Floor loading upto 50kN/m<sup>2</sup>
- Cross dock opportunities
- Large yards and car parking
- Sprinkler systems

## LOCATION

The site occupies a strategic position in the North East of England at J61 of the A1(M), with ports including Teesport, Port of Tyne, Hartlepool and Sunderland all within easy reach. Newcastle International Airport and Durham Tees Valley are both within a 30 mile radius of the site.

Within close proximity are the university city of Durham (4 miles), Newcastle (20 miles) and Sunderland (16 miles), bringing a large urban consumer market within reach.





	MILES	HGV TIME	
Durham	4.4	8mins	
Newcastle	13.2	20mins	
Leeds	82.9	1hr 28mins	
Manchester	118.3	2hrs 07mins	
Edinburgh	146.1	2hrs 27mins	
Birmingham	182	3hrs 15mins	
London	240	4hrs 20mins	
Nissan (Sunderland)	11.5	17mins	
Hitachi (Aycliffe)	13.2	20mins	

HGV drive times to the nearest Motorway junctionand assume a constant speed of 56mph



## THE BEST PLACE FOR BUSINESS

Integra 61 is strategically positioned in the industrial heartland of the North East.

With superb links and drawing upon a deep pool of available labour, Integra 61 is ideally suited to any manufacturing or logistics occupier.

Scheme benefits include:

- Excellent road access, adjacent to A1(M) J61
- Close proximity to port services
- Large regional B2B and B2C customer base
- Inexpensive pay rates and available labour

For these reasons and more, Integra 61 can count a number of prestige companies as regional neighbours.

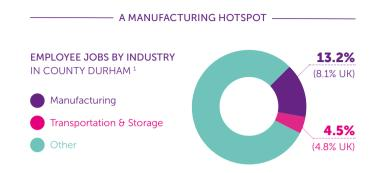
## COMPETITIVE AND AVAILABLE LABOUR

With nearly double the level of industrial workers in County Durham compared to the UK average<sup>1</sup>, Integra 61 can call upon labour suited to all levels of the supply chain.

Reflecting the high level of worker availability in the area, pay rates in County Durham are extremely competitive, typically 10% less than the national average<sup>1</sup>.

And with direct access to a large consumer base within the region, Integra 61 is in prime position for internet retailers, logistics and last mile delivery services.

# POSITIONED FOR LOGISTICS AND MANUFACTURING



GROWTH IN ADVANCED MANUFACTURING BETWEEN 2012 & 2017 2

– PERFECTLY PLACED FOR LOGISTICS ——

Major local employers include:



HITACHI Inspire the Next



The **co-operative** 





LARGE WORKING AGE POPULATION WITHIN 60 MINS

- LARGE & AVAILABLE WORKFORCE -

#### COMPETITIVE AVERAGE HOURLY PAY <sup>1</sup>





DTENTIAL CUSTOMER BASE WITHIN 60 MINS

CONSUMER & BUSINESS ADDRESSES WITHIN CONSUMER & BUSINESS ADDRESSES DISTANCE 3

Sources:  $\,^1$  Nomis 2020  $\,^2$  ONS 2017  $\,^3$  Royal Mail 2019

## AMENITIES, ON SITE AND BEYOND

Occupiers at Integra 61 will benefit from a wide range of existing and planned amenities, able to satisfy both the practical day-to-day needs of employees and most of the corporate event and hospitality requirements of employers.

Durham services, adjacent to the site and the A1 (M), includes a WH Smith a Costa Coffee and a McDonald's.

Planned amenities within Integra 61 itself will include:

- Trade Counter uses
- Car showrooms
- Restaurants
- Hotel
- Drive thru
- Family pub
- Nursery

Occupiers will also benefit from a high quality landscaped and maintained environment.

#### **New Housing**

Phase 1 of the residential element of the scheme is underway with national house builder Persimmon who are constructing 170 three, four and five bedroom homes. This brings some of the potential workforce closer and will help attract national brands to the amenities on offer.

#### The village of Bowburn

Bowburn is to the immediate north of Integra 61 and can be reached on foot. The village has a number of pubs, restaurants and shops and provides various amenities.

#### Durham

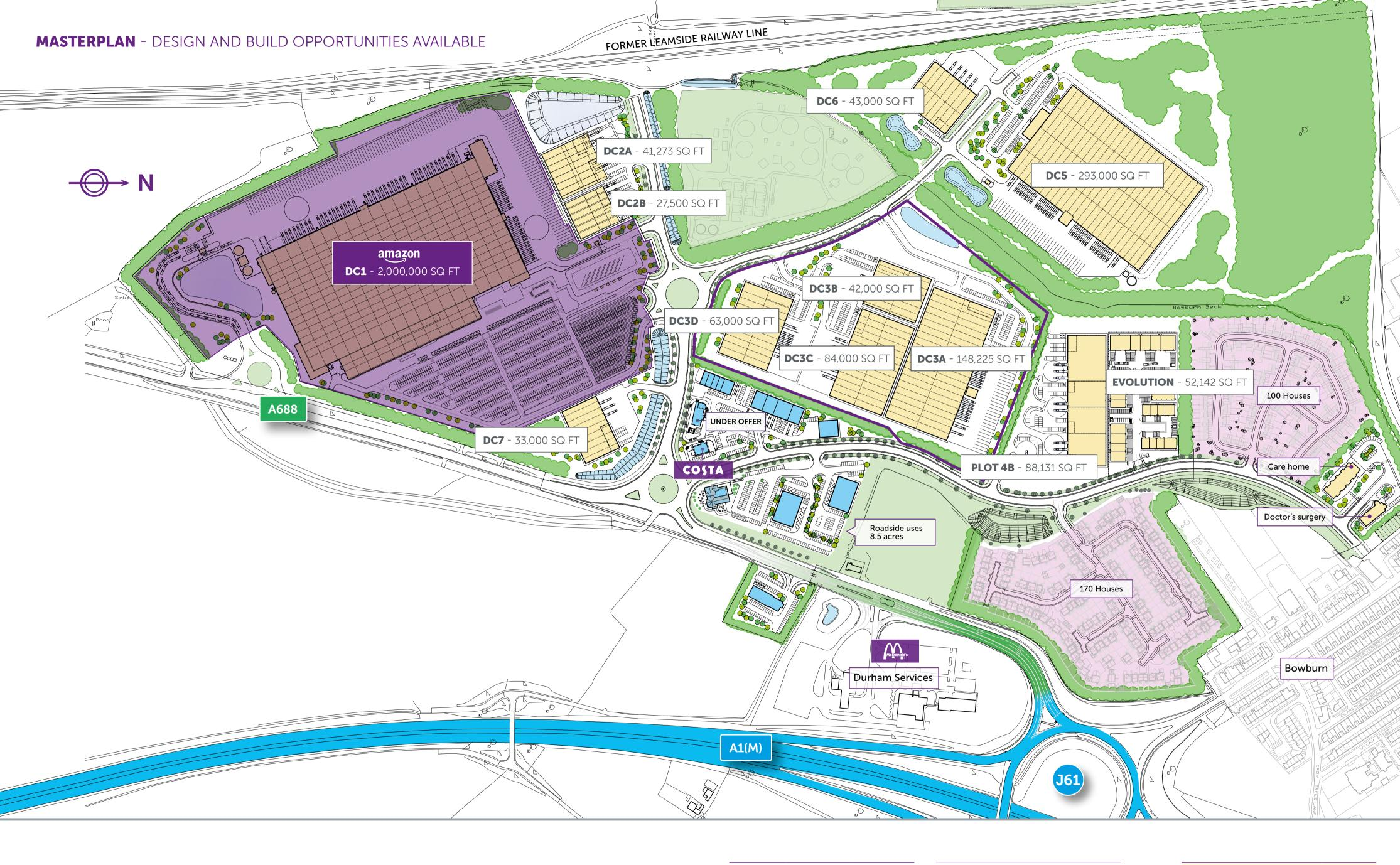
Durham itself, with all the benefits and opportunities a city can provide, is just 15 minutes drive away. The range and quality of all these amenities, within easy reach of Integra 61, will ensure it is not just an important logistics location, but a great place to live and work.











- DC1 DC2
- \_\_\_\_\_
- DC3 DC5

Pre let	2,000,000 SQ FT	44.70 Acres	DC6	43,000 SQ FT	2.78 Acres
2	68,773 SQ FT	2.01 Acres	DC7	33,000 SQ FT	2.70 Acres
5	409,000 SQ FT	20.93 Acres	EVOLUTION	52,142 SQ FT	2.00 Acres
5	293,000 SQ FT	13.63 Acres	Plot 4B	88,131 SQ FT	2.02 Acres

B2/B8 development	96.9 acres	
Residential area (270 dwellings)	18.4 acres	
Retail/Hotel/Roadside	8.5 acres	
Total gross site area	205 acres	



### The North East's premier industrial and logistics hub

> www.integra61.co.uk



#### DEVELOPER



Misrepresentation Act: Particulars contained in this brochure have been produced in good faith, are set out as a general guide and do not constitute the whole or part of any contract. All liability in negligence or otherwise, arising from use of these particulars are hereby excluded. February 2021 reachmarketing.co.uk 33119 04/21